



UNIV. OF OREGON PORTAND, OR **URBAN DESIGN**

WINTER TERM 2014 | INSTRUCTOR: KATALIN CZEGE

THE WELL-KNOWN 5-YEAR FIRE OF 1982 RAVAGED THIS NOW DESECRATED NEIGHBRHOOD OF NORTH CITYTOWN. THIS PROJECT INTENDS TO PRESERVE THE ONLY REMAINING WALL FROM A CHILDREN'S HOSPITAL THAT ONCE OCCUPIED THIS STREET BLOCK. THANKS TO GENTRIFICATION, THIS WALL HAS BEEN SAVED IN MEMORY. PATRONS WILL BE CHARGED \$35 TO VIEW THE WALL (WHICH IS AT THE NORTH FACADE).

A101
A102
A103
A104
A105
A106
A107
A108
A109
A110
A111

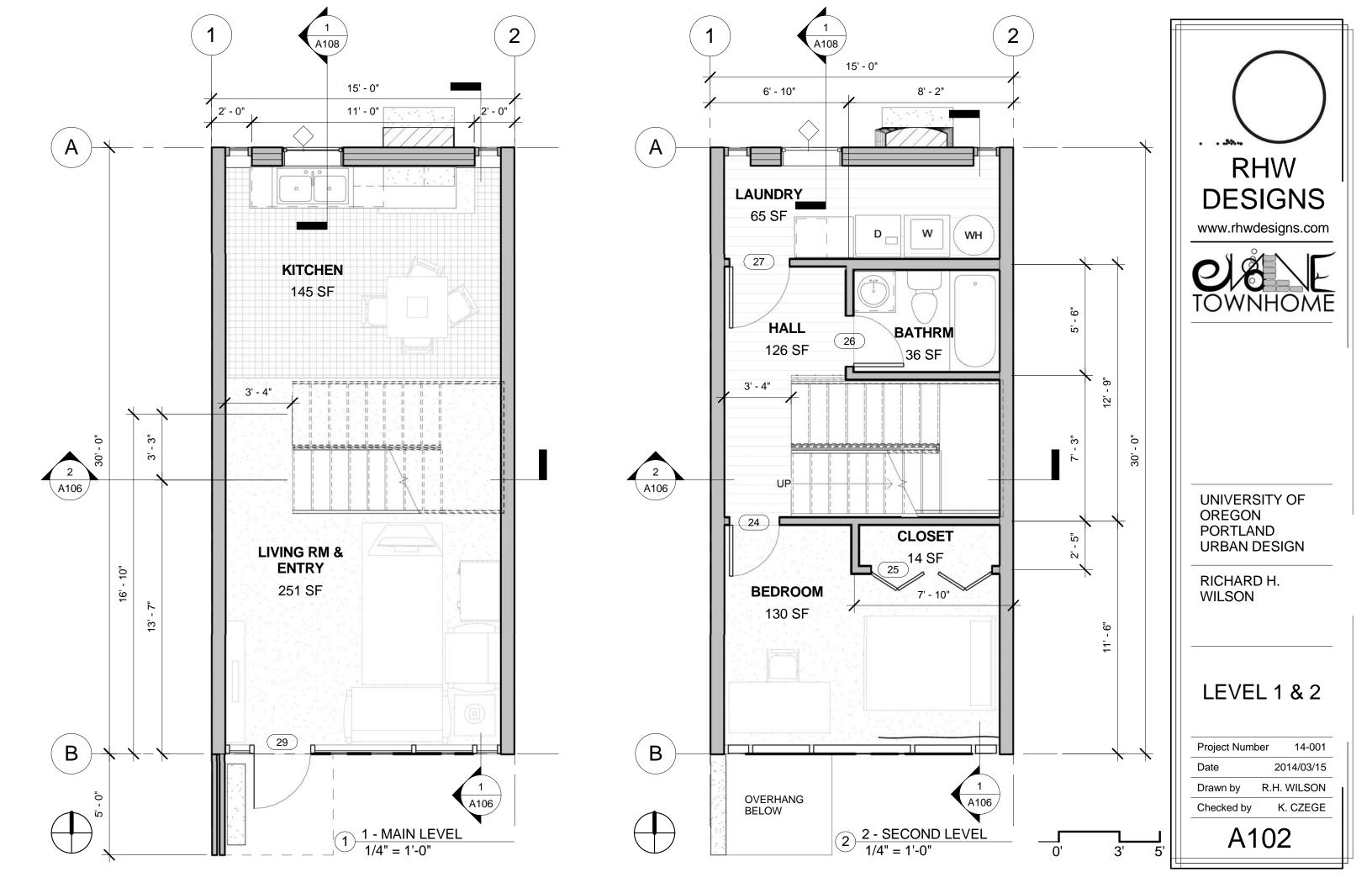
PERSPECTIVE SE EYE LEVEL

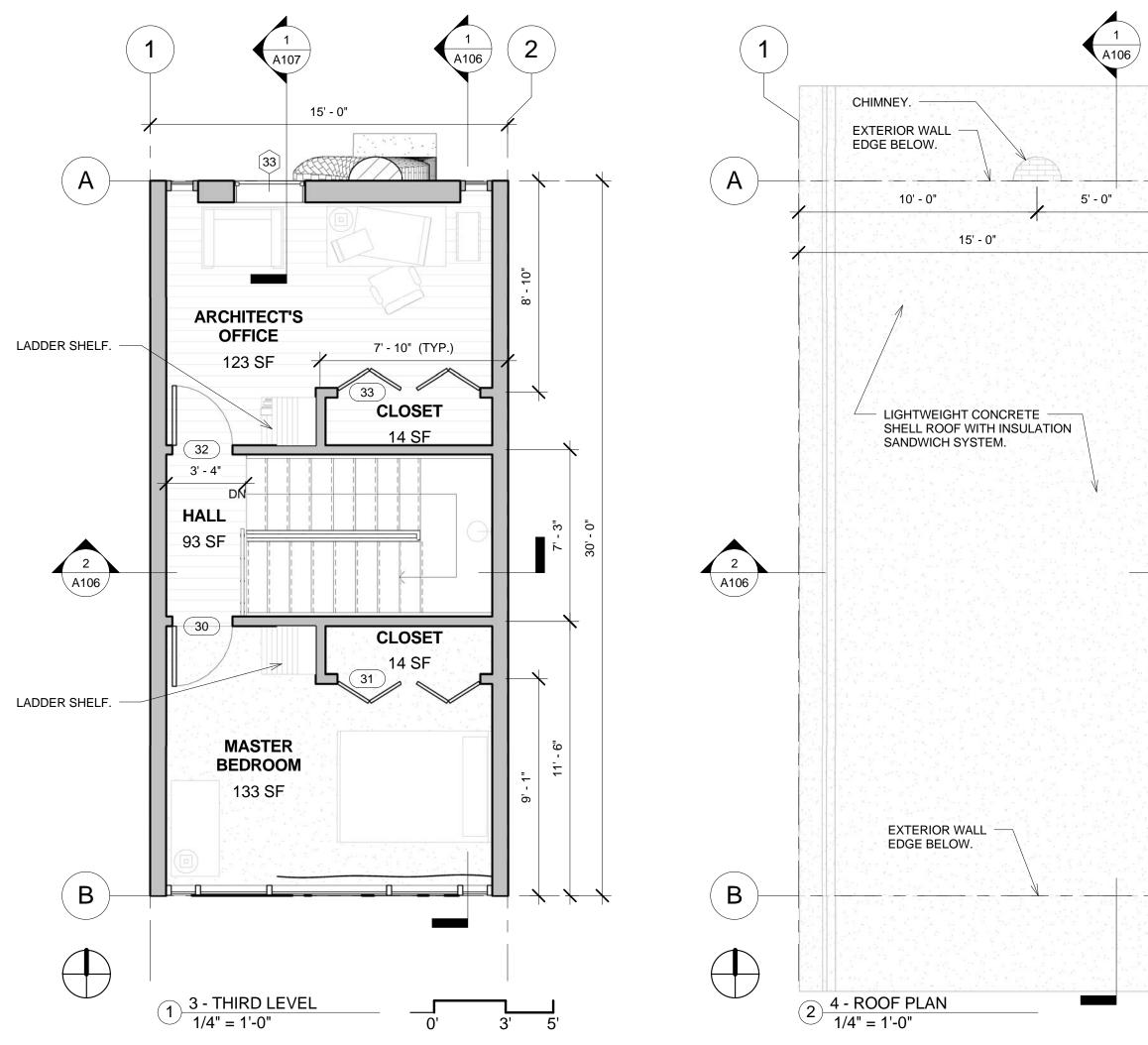
SHEET LIST

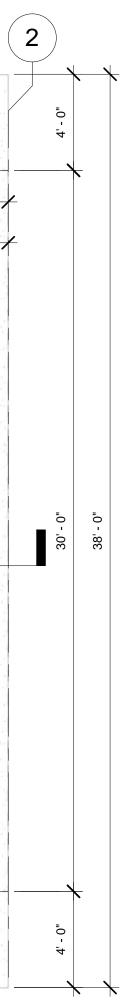
NAME

COVER
LEVEL 1 & 2
LEVEL 3 & ROOF
ELEVATIONS
ELEVATIONS
SECTIONS
WALL DETAILS
WALL DETAIL
SCHEDULES
RENDERINGS
RENDERINGS

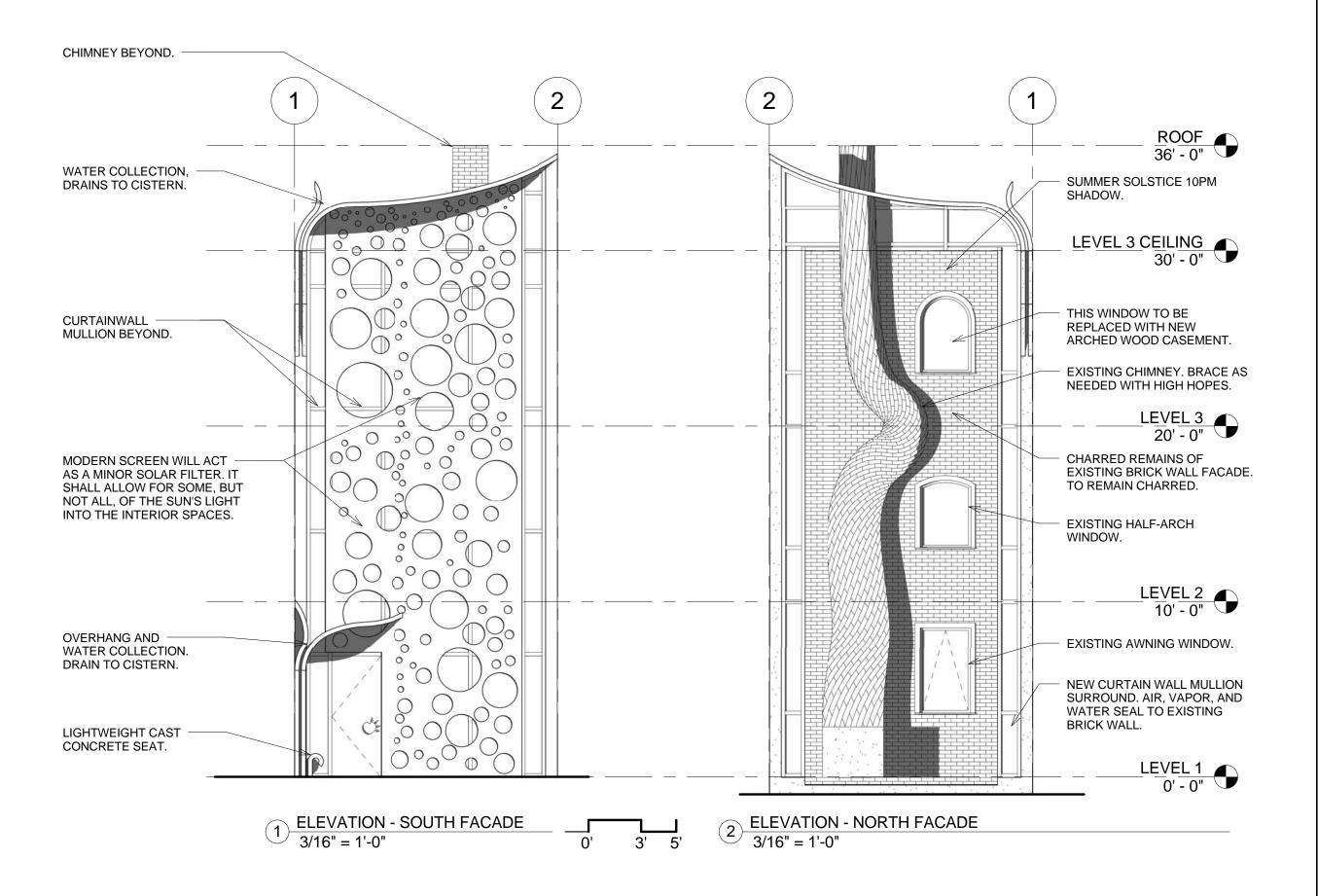






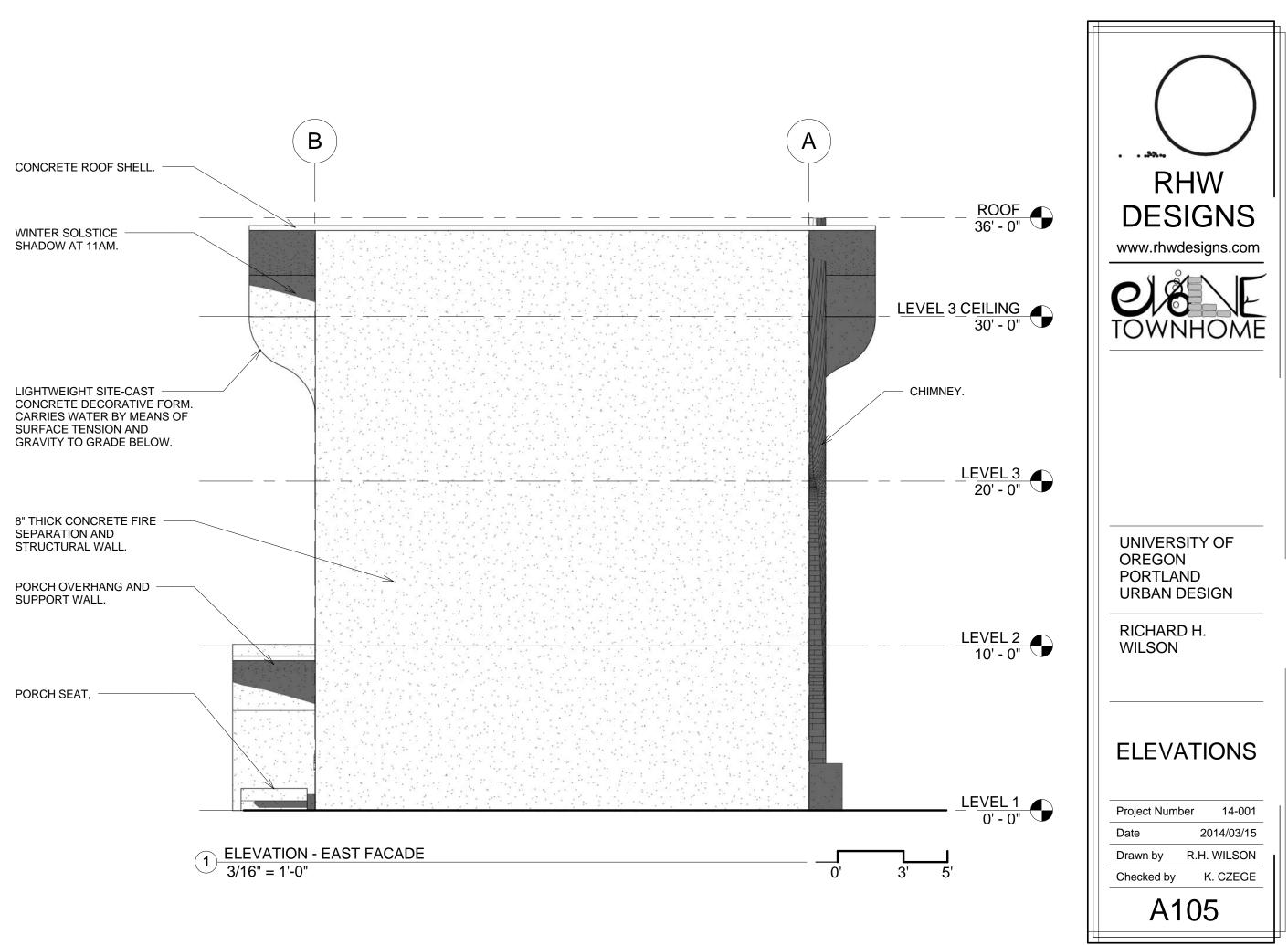


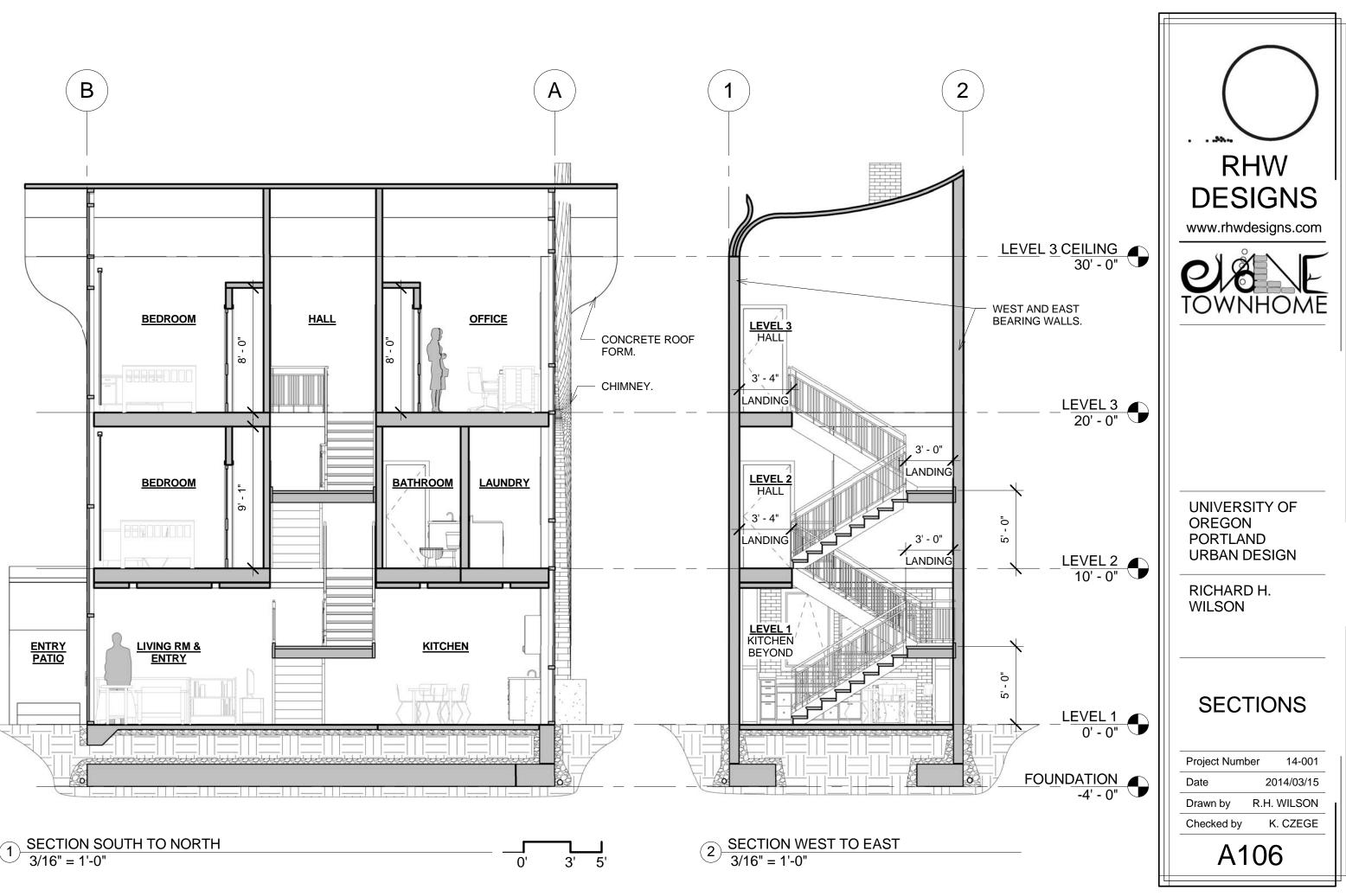


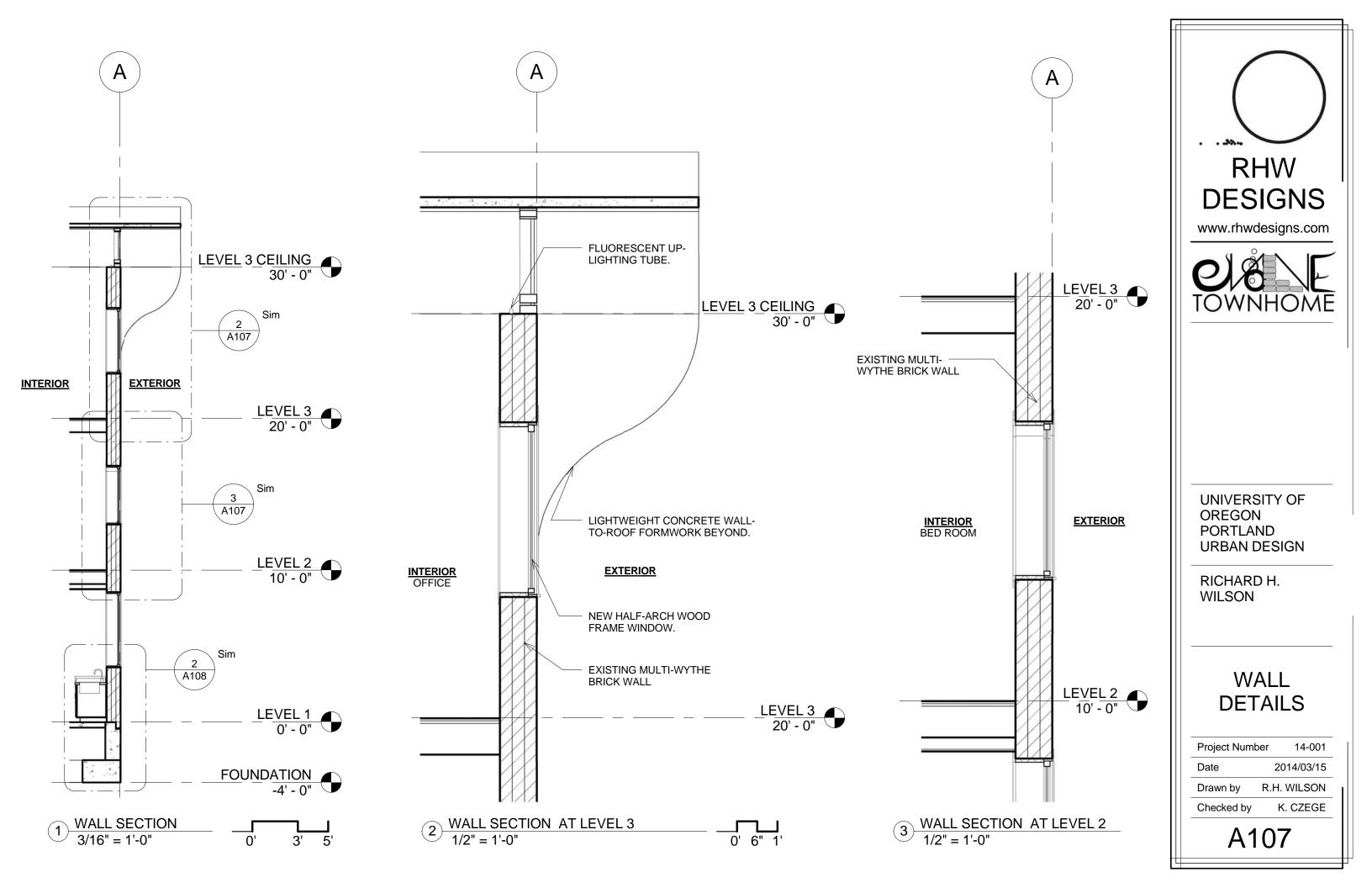


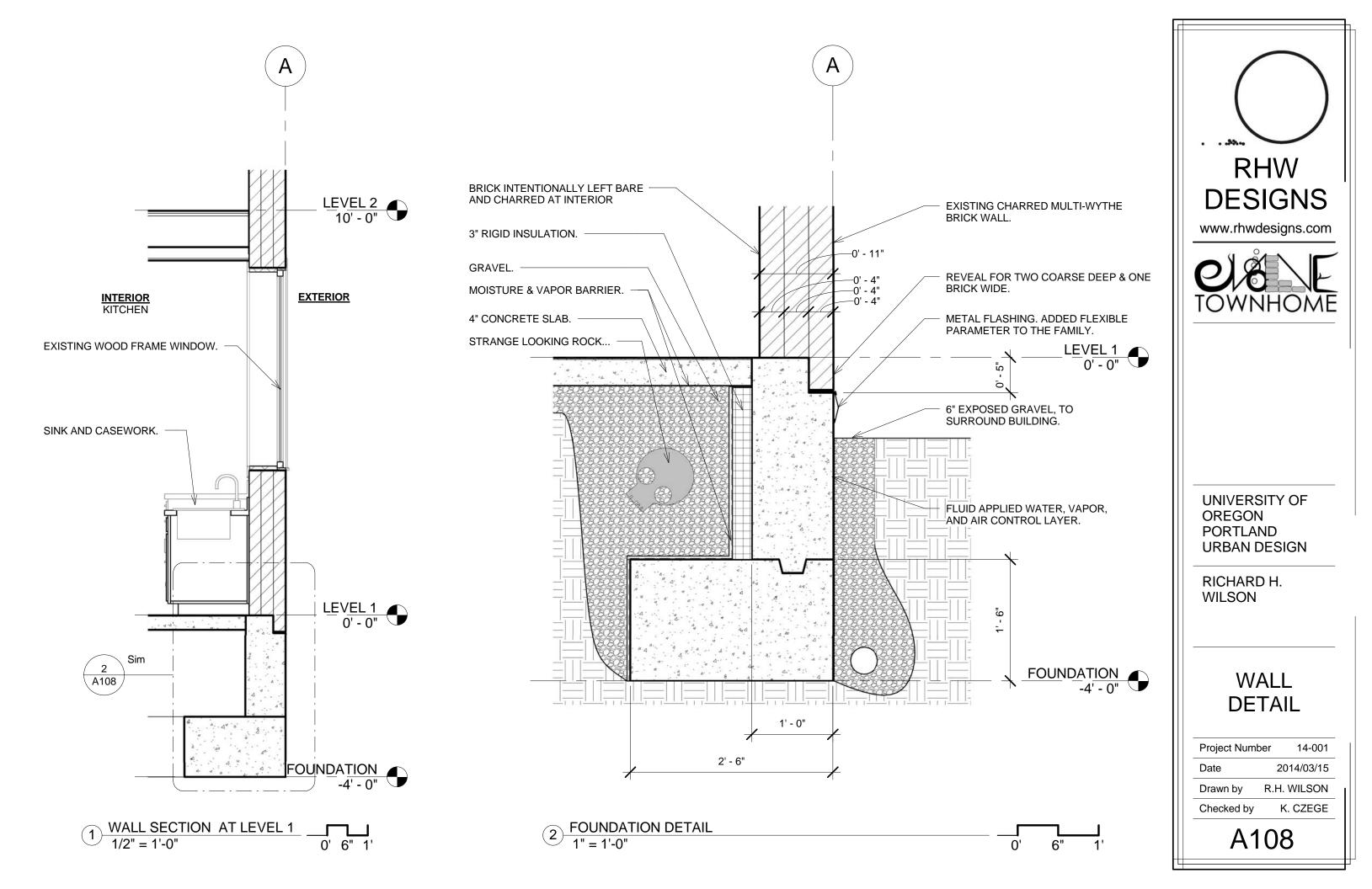


A104









	RO	OM SCHEDULE		
RO	OM NAME	AREA	FLOOR FINISH	
LEVEL 1				
KITCHEN		145 SF	LIGHT RED TILE	
LIVING RM	& ENTRY	251 SF	CONCRETE	
LEVEL 2				RHW
BATHRM		36 SF	LIGHT RED TILE	
BEDROOM	1	130 SF	CARPET	
CLOSET		14 SF	CARPET	www.rhwdesigns.com
HALL		126 SF	WOOD LAM	
LAUNDRY		65 SF	WOOD LAM	
				TOWNHOME
LEVEL 3				
	T'S OFFICE	123 SF	WOOD LAM	
CLOSET		14 SF	CARPET	
CLOSET		14 SF	CARPET	
HALL		93 SF	WOOD LAM	
MASTER B	EDROOM	133 SF	CARPET	
WIDTH	DOOR SCH HEIGHT	HEDULE	ERIAL	UNIVERSITY OF OREGON PORTLAND URBAN DESIGN
2' - 9 1/2"	6' - 10 3/4"	GLASS		
2 - 9 1/2	0 - 10 3/4	GLASS		RICHARD H.
LEVEL 2				WILSON
2' - 6"	6' - 8"	HOLLOW WO		
6' - 0"	6' - 8"	HOLLOW WO	OD	
2' - 6"	6' - 8"	HOLLOW WO	OD	
3' - 0"	6' - 8"	HOLLOW WO	OD	SCHEDULES
LEVEL 3				
	6' - 8"	HOLLOW WO	OD	Project Number 14-001
2' - 6"	6' - 8"	HOLLOW WO		Date 2014/03/15
6' - 0"				
6' - 0" 2' - 6"	6' - 8"	HOLLOW WO	OD	
6' - 0"	6' - 8" 6' - 8"	HOLLOW WO		Drawn by R.H. WILSON Checked by K. CZEGE

	RO	OM SCHEDULE		
RO	OM NAME	AREA	FLOOR FINISH	
LEVEL 1				
KITCHEN		145 SF	LIGHT RED TILE	
LIVING RM	& ENTRY	251 SF	CONCRETE	
LEVEL 2				∥ RHW
BATHRM		36 SF	LIGHT RED TILE	
BEDROOM		130 SF	CARPET	
CLOSET		14 SF	CARPET	www.rhwdesigns.com
HALL		126 SF	WOOD LAM	
LAUNDRY		65 SF	WOOD LAM	
				TOWNHOM
LEVEL 3		I		
ARCHITEC	T'S OFFICE	123 SF	WOOD LAM	
CLOSET		14 SF	CARPET	
CLOSET		14 SF	CARPET	
HALL		93 SF	WOOD LAM	
MASTER B	EDROOM	133 SF	CARPET	
	DOOR SCH	IEDULE		
WIDTH	HEIGHT	FRAME MATE	RIAI	UNIVERSITY OF
LEVEL 1				OREGON PORTLAND URBAN DESIGN
2' - 9 1/2"	6' - 10 3/4"	GLASS		RICHARD H.
LEVEL 2				WILSON
2' - 6"	6' - 8"	HOLLOW WOO	D	
6' - 0"	6' - 8"	HOLLOW WOO	D	
2' - 6"	6' - 8"	HOLLOW WOC	D	
3' - 0"	6' - 8"	HOLLOW WOC	D	
LEVEL 3				SCHEDULES
2' - 6"	6' - 8"	HOLLOW WOC		Project Number 14-001
6' - 0"	6' - 8"	HOLLOW WOO		Date 2014/03/15
2' - 6"	6' - 8"	HOLLOW WOO		Drawn by R.H. WILSON
6' - 0"	6' - 8"	HOLLOW WOC	D	Checked by K. CZEGE
				<u>.</u>
				A109

	RO	OM SCHEDU	JLE		
RO	OM NAME	AR	EA	FLOOR FINISH	\frown
LEVEL 1					()
KITCHEN		145 SF	= 1	IGHT RED TILE	
LIVING RM	& ENTRY	251 SF			
					RHW
LEVEL 2					
BATHRM		36 SF	L	IGHT RED TILE	DESIGNS
BEDROOM	1	130 SF	- C	ARPET	www.rhwdesigns.com
CLOSET		14 SF	C	ARPET	
HALL		126 SF	= v	/OOD LAM	
LAUNDRY		65 SF	V	/OOD LAM	
					TOWNHOME
LEVEL 3					
	T'S OFFICE	123 SF		OOD LAM	
CLOSET		14 SF	-	ARPET	
CLOSET		14 SF		ARPET	
HALL		93 SF		/OOD LAM	
MASTER B	EDROOM	133 SF	- C	ARPET	
	DOOR SCH	IEDULE			UNIVERSITY OF
WIDTH	HEIGHT	FRAME M	ATERIA	_	OREGON
LEVEL 1					PORTLAND URBAN DESIGN
2' - 9 1/2"	6' - 10 3/4"	GLASS			
2 0 1/2	0 10 0, 1	02/100			RICHARD H.
LEVEL 2		_			WILSON
2' - 6"	6' - 8"	HOLLOW \	NOOD		
6' - 0"	6' - 8"	HOLLOW \	NOOD		
2' - 6"	6' - 8"	HOLLOW \	NOOD		
3' - 0"	6' - 8"	HOLLOW \	NOOD		SCHEDULES
LEVEL 3					SCHEDULES
2' - 6"	6' - 8"	HOLLOW \	NOOD		During N. 1. 1975
6' - 0"	6' - 8"	HOLLOW \	NOOD		Project Number 14-001
2' - 6"	6' - 8"	HOLLOW \	NOOD		Date 2014/03/15
6' - 0"	6' - 8"	HOLLOW \	NOOD		Drawn by R.H. WILSON
·					Checked by K. CZEGE
					A109

	RO	OM SCHEDULE		
RO	OM NAME	AREA	FLOOR FINISH	
LEVEL 1 KITCHEN		145 SF	LIGHT RED TILE	
	& ENTRY	251 SF	CONCRETE	
				RHW
LEVEL 2				
BATHRM		36 SF	LIGHT RED TILE	
BEDROON	1	130 SF	CARPET	www.rhwdesigr
CLOSET		14 SF	CARPET	
HALL		126 SF	WOOD LAM	
LAUNDRY		65 SF	WOOD LAM	
				TOWNHO
LEVEL 3				
	T'S OFFICE	123 SF	WOOD LAM	
CLOSET		14 SF	CARPET	
CLOSET		14 SF	CARPET	
HALL		93 SF	WOOD LAM	
MASTER B	EDROOM	133 SF	CARPET	
	DOOR SCH	IEDULE		UNIVERSITY
WIDTH				UNIVERSITY OREGON PORTLAND URBAN DESIG
WIDTH	DOOR SCH	IEDULE		OREGON PORTLAND URBAN DESIG
WIDTH LEVEL 1 2' - 9 1/2"	DOOR SCH HEIGHT	IEDULE		OREGON PORTLAND URBAN DESIC RICHARD H.
WIDTH LEVEL 1 2' - 9 1/2" LEVEL 2	DOOR SCH HEIGHT 6' - 10 3/4"	IEDULE FRAME MATE GLASS	RIAL	OREGON PORTLAND URBAN DESIG
WIDTH LEVEL 1 2' - 9 1/2" LEVEL 2 2' - 6"	DOOR SCH HEIGHT 6' - 10 3/4" 6' - 8"	HEDULE FRAME MATE GLASS HOLLOW WOO	RIAL	OREGON PORTLAND URBAN DESIC RICHARD H.
WIDTH LEVEL 1 2' - 9 1/2" LEVEL 2 2' - 6" 6' - 0"	DOOR SCH HEIGHT 6' - 10 3/4" 6' - 8" 6' - 8"	HEDULE FRAME MATE GLASS HOLLOW WOO HOLLOW WOO	RIAL	OREGON PORTLAND URBAN DESIC RICHARD H.
WIDTH LEVEL 1 2' - 9 1/2" LEVEL 2 2' - 6" 6' - 0" 2' - 6"	DOOR SCH HEIGHT 6' - 10 3/4" 6' - 8" 6' - 8" 6' - 8"	HEDULE FRAME MATE GLASS HOLLOW WOO HOLLOW WOO HOLLOW WOO	RIAL DD DD DD	OREGON PORTLAND URBAN DESIC RICHARD H.
WIDTH LEVEL 1 2' - 9 1/2" LEVEL 2 2' - 6" 6' - 0"	DOOR SCH HEIGHT 6' - 10 3/4" 6' - 8" 6' - 8"	HEDULE FRAME MATE GLASS HOLLOW WOO HOLLOW WOO	RIAL DD DD DD	OREGON PORTLAND URBAN DESIC RICHARD H. WILSON
WIDTH LEVEL 1 2' - 9 1/2" LEVEL 2 2' - 6" 6' - 0" 2' - 6" 3' - 0" LEVEL 3	DOOR SCH HEIGHT 6' - 10 3/4" 6' - 8" 6' - 8" 6' - 8" 6' - 8"	HEDULE FRAME MATE GLASS HOLLOW WOO HOLLOW WOO HOLLOW WOO HOLLOW WOO	RIAL DD DD DD DD	OREGON PORTLAND URBAN DESIC RICHARD H.
WIDTH LEVEL 1 2' - 9 1/2" LEVEL 2 2' - 6" 6' - 0" 2' - 6" 3' - 0" LEVEL 3 2' - 6"	DOOR SCH HEIGHT 6' - 10 3/4" 6' - 8" 6' - 8" 6' - 8" 6' - 8" 6' - 8"	HOLLOW WOO HOLLOW WOO HOLLOW WOO	RIAL DD DD DD DD	OREGON PORTLAND URBAN DESIC RICHARD H. WILSON
WIDTH LEVEL 1 2' - 9 1/2" LEVEL 2 2' - 6" 6' - 0" 2' - 6" 3' - 0" LEVEL 3 2' - 6" 6' - 0"	DOOR SCH HEIGHT 6' - 10 3/4" 6' - 8" 6' - 8" 6' - 8" 6' - 8" 6' - 8" 6' - 8"	HOLLOW WOO HOLLOW WOO HOLLOW WOO HOLLOW WOO HOLLOW WOO HOLLOW WOO	RIAL DD DD DD DD DD	OREGON PORTLAND URBAN DESIC RICHARD H. WILSON SCHEDU
WIDTH LEVEL 1 2' - 9 1/2" LEVEL 2 2' - 6" 6' - 0" 2' - 6" 3' - 0" LEVEL 3 2' - 6" 6' - 0" 2' - 6"	DOOR SCH HEIGHT 6' - 10 3/4" 6' - 8" 6' - 8"	HOLLOW WOO HOLLOW WOO HOLLOW WOO HOLLOW WOO HOLLOW WOO HOLLOW WOO HOLLOW WOO	RIAL	OREGON PORTLAND URBAN DESIC RICHARD H. WILSON SCHEDU
WIDTH LEVEL 1 2' - 9 1/2" LEVEL 2 2' - 6" 6' - 0" 2' - 6" 3' - 0" LEVEL 3 2' - 6" 6' - 0"	DOOR SCH HEIGHT 6' - 10 3/4" 6' - 8" 6' - 8" 6' - 8" 6' - 8" 6' - 8" 6' - 8"	HOLLOW WOO HOLLOW WOO HOLLOW WOO HOLLOW WOO HOLLOW WOO HOLLOW WOO	RIAL	OREGON PORTLAND URBAN DESIC RICHARD H. WILSON SCHEDU Project Number Date 207 Drawn by R.H. V
WIDTH LEVEL 1 2' - 9 1/2" LEVEL 2 2' - 6" 6' - 0" 2' - 6" 3' - 0" LEVEL 3 2' - 6" 6' - 0" 2' - 6"	DOOR SCH HEIGHT 6' - 10 3/4" 6' - 8" 6' - 8"	HOLLOW WOO HOLLOW WOO HOLLOW WOO HOLLOW WOO HOLLOW WOO HOLLOW WOO HOLLOW WOO	RIAL	OREGON PORTLAND URBAN DESIC RICHARD H. WILSON SCHEDU

	RO	OM SCHEDULE		
RC	DOM NAME	AREA	FLOOR FINISH	
LEVEL 1				
KITCHEN		145 SF	LIGHT RED TILE	
	A & ENTRY	251 SF	CONCRETE	
				RHW
LEVEL 2				
BATHRM		36 SF	LIGHT RED TILE	
BEDROON	Л	130 SF	CARPET	www.rhwdesign
CLOSET		14 SF	CARPET	
HALL		126 SF	WOOD LAM	
LAUNDRY	,	65 SF	WOOD LAM	
				TOWNHO
LEVEL 3				
	CT'S OFFICE	123 SF	WOOD LAM	
CLOSET		14 SF	CARPET	
CLOSET		14 SF	CARPET	
HALL	BEDROOM	93 SF 133 SF	WOOD LAM CARPET	
	DOOR SCI			
WIDTH	DOOR SCH HEIGHT			OREGON
WIDTH		HEDULE		PORTLAND
WIDTH LEVEL 1	HEIGHT	HEDULE		OREGON
WIDTH LEVEL 1		HEDULE		OREGON PORTLAND
WIDTH LEVEL 1 2' - 9 1/2"	HEIGHT	HEDULE		OREGON PORTLAND URBAN DESIG
WIDTH LEVEL 1 2' - 9 1/2" LEVEL 2	HEIGHT	HEDULE	RIAL	OREGON PORTLAND URBAN DESIG RICHARD H.
WIDTH LEVEL 1 2' - 9 1/2" LEVEL 2 2' - 6"	HEIGHT 6' - 10 3/4"	HEDULE FRAME MATE	RIAL	OREGON PORTLAND URBAN DESIG RICHARD H.
WIDTH LEVEL 1 2' - 9 1/2" LEVEL 2 2' - 6" 6' - 0"	HEIGHT 6' - 10 3/4" 6' - 8"	HEDULE FRAME MATE GLASS HOLLOW WOO	RIAL	OREGON PORTLAND URBAN DESIG RICHARD H.
WIDTH LEVEL 1 2' - 9 1/2" LEVEL 2 2' - 6" 6' - 0" 2' - 6"	HEIGHT 6' - 10 3/4" 6' - 8" 6' - 8"	HEDULE FRAME MATE GLASS HOLLOW WOO HOLLOW WOO	RIAL DD DD DD	OREGON PORTLAND URBAN DESIG RICHARD H. WILSON
	HEIGHT 6' - 10 3/4" 6' - 8" 6' - 8" 6' - 8"	HEDULE FRAME MATE GLASS HOLLOW WOO HOLLOW WOO HOLLOW WOO	RIAL DD DD DD	OREGON PORTLAND URBAN DESIG RICHARD H.
WIDTH LEVEL 1 2' - 9 1/2" LEVEL 2 2' - 6" 6' - 0" 2' - 6" 3' - 0"	HEIGHT 6' - 10 3/4" 6' - 8" 6' - 8" 6' - 8"	HEDULE FRAME MATE GLASS HOLLOW WOO HOLLOW WOO HOLLOW WOO	RIAL	OREGON PORTLAND URBAN DESIG RICHARD H. WILSON
WIDTH LEVEL 1 2' - 9 1/2" LEVEL 2 2' - 6" 6' - 0" 2' - 6" 3' - 0" LEVEL 3	HEIGHT 6' - 10 3/4" 6' - 8" 6' - 8" 6' - 8" 6' - 8"	HEDULE FRAME MATE GLASS HOLLOW WOO HOLLOW WOO HOLLOW WOO HOLLOW WOO	RIAL	OREGON PORTLAND URBAN DESIG RICHARD H. WILSON SCHEDUL
WIDTH LEVEL 1 2' - 9 1/2" LEVEL 2 2' - 6" 6' - 0" 2' - 6" 3' - 0" LEVEL 3 2' - 6"	HEIGHT 6' - 10 3/4" 6' - 8" 6' - 8" 6' - 8" 6' - 8" 6' - 8"	HEDULE FRAME MATE GLASS HOLLOW WOO HOLLOW WOO HOLLOW WOO HOLLOW WOO	RIAL	OREGON PORTLAND URBAN DESIG RICHARD H. WILSON SCHEDUL Project Number Date 2014
WIDTH LEVEL 1 2' - 9 1/2" LEVEL 2 2' - 6" 6' - 0" 2' - 6" 3' - 0" LEVEL 3 2' - 6" 6' - 0"	HEIGHT 6' - 10 3/4" 6' - 8" 6' - 8" 6' - 8" 6' - 8" 6' - 8" 6' - 8"	HOLLOW WOO HOLLOW WOO HOLLOW WOO HOLLOW WOO HOLLOW WOO HOLLOW WOO	RIAL	OREGON PORTLAND URBAN DESIG RICHARD H. WILSON SCHEDUL Project Number Date 2014 Drawn by R.H. W
WIDTH LEVEL 1 2' - 9 1/2" LEVEL 2 2' - 6" 6' - 0" 2' - 6" 3' - 0" LEVEL 3 2' - 6" 6' - 0" 2' - 6"	HEIGHT 6' - 10 3/4" 6' - 8" 6' - 8" 6' - 8" 6' - 8" 6' - 8" 6' - 8" 6' - 8"	HOLLOW WOO HOLLOW WOO HOLLOW WOO HOLLOW WOO HOLLOW WOO HOLLOW WOO HOLLOW WOO HOLLOW WOO	RIAL	OREGON PORTLAND URBAN DESIG RICHARD H. WILSON SCHEDUL Project Number Date 2014

	ROC	OM SCHEDULE		
ROOM	NAME	AREA	FLOOR FINISH	
LEVEL 1				
KITCHEN		145 SF	LIGHT RED TILE	
LIVING RM & E	NTRY	251 SF	CONCRETE	
				RHW
LEVEL 2				
BATHRM		36 SF	LIGHT RED TILE	
BEDROOM		130 SF	CARPET	www.rhwdesigns.com
CLOSET		14 SF	CARPET	
HALL		126 SF	WOOD LAM	
LAUNDRY		65 SF	WOOD LAM	
				TOWNHOME
LEVEL 3 ARCHITECT'S		123 SF	WOOD LAM	
CLOSET	OFFICE	123 SF 14 SF	CARPET	
CLOSET		14 SF	CARPET	
HALL		93 SF	WOOD LAM	
MASTER BEDR	200M	133 SF	CARPET	
	DOR SCH	EDULE	RIAL	
LEVEL 1				OREGON PORTLAND URBAN DESIGN
2' - 9 1/2" 6' ·	- 10 3/4"	GLASS		RICHARD H.
LEVEL 2				WILSON
2' - 6" 6' ·	- 8"	HOLLOW WOC	D	
6' - 0" 6' ·	- 8"	HOLLOW WOC	D	
2' - 6" 6' ·	- 8"	HOLLOW WOC	D	
3' - 0" 6' ·	- 8"	HOLLOW WOC	D	
LEVEL 3				SCHEDULES
	- 8"	HOLLOW WOC		Project Number 14-001
	- 8"	HOLLOW WOC		Date 2014/03/15
	- 8"	HOLLOW WOO		Drawn by R.H. WILSON
6' - 0" 6' -	- 8"	HOLLOW WOC	D	Checked by K. CZEGE
				A109

	RO	OM SCHEDULE		
RO	OM NAME	AREA	FLOOR FINISH	
LEVEL 1				
KITCHEN		145 SF	LIGHT RED TILE	
LIVING RM	I & ENTRY	251 SF	CONCRETE	
				RHW
LEVEL 2				
BATHRM		36 SF	LIGHT RED TILE	
BEDROOM	1	130 SF	CARPET	www.rhwdesigns.co
CLOSET		14 SF	CARPET	
HALL		126 SF	WOOD LAM	
LAUNDRY		65 SF	WOOD LAM	
				TOWNHON
LEVEL 3		402.05		
	T'S OFFICE	123 SF		
		14 SF	CARPET	
CLOSET		14 SF	CARPET	
HALL MASTER B		93 SF 133 SF	WOOD LAM CARPET	
WIDTH	DOOR SCH HEIGHT	HEDULE	RIAL	UNIVERSITY OF OREGON
LEVEL 1				PORTLAND URBAN DESIGN
2' - 9 1/2"	6' - 10 3/4"	GLASS		
LEVEL 2				RICHARD H. WILSON
2' - 6"	6' - 8"	HOLLOW WOO	חכ	
2 0 6' - 0"	6' - 8"	HOLLOW WOO		
2' - 6"	6' - 8"	HOLLOW WOO		
2 0 3' - 0"	6' - 8"	HOLLOW WOO		
0 0		1022011100		SCHEDULE
LEVEL 3				
2' - 6"	6' - 8"	HOLLOW WOO		Project Number 14-0
6' - 0"	6' - 8"	HOLLOW WOO		Date 2014/03/
2' - 6"	6' - 8"	HOLLOW WOO		Drawn by R.H. WILSO
6' - 0"	6' - 8"	HOLLOW WOO	DD	Checked by K. CZEC
				A109

CASE	CASEWORK SCHEDULE				
WIDTH DEPTH HEIGHT					

LEVEL 1

4' - 0"	2' - 0"	2' - 5 1/2"
1' - 6"	2' - 0"	2' - 10 1/2"
1' - 0"	2' - 0"	2' - 10 1/2"
	2' - 1"	3' - 0"
	2' - 1"	3' - 0"
	2' - 1"	3' - 0"
3' - 6"	1' - 0"	2' - 6"
1' - 6"	1' - 0"	2' - 6"

LEVEL 2

2' - 0"	2' - 0"	2' - 10 1/2"
	2' - 1"	2' - 7"
1' - 6"	2' - 0"	2' - 10 1/2"
	2' - 1"	3' - 0"

WINDOW SCHEDULE SILL HEIGHT HEIGHT WIDTH

LEVEL 1

3' - 0"	5' - 0"	3' - 7"
3-0	5-0	5-7

LEVEL 2

3' - 0" 4' - 0" 3' - 0"			
	3' - 0"	4' - 0"	3' - 0"


LEVEL 3


3' - 0"	4' - 0"	3' - 0"



1 PERSP - SECTION

2 PERSP - LVL 1 ENTRY





RENDERINGS

2014/03/15 R.H. WILSON		
K. CZEGE		
Checked by K. CZEGE		




2 MAIN LEVEL AT DAY - CLOUD RENDER



3 THIRD LEVEL STUDIO - CLOUD RENDER

 $1 \frac{\text{MAIN LEVEL AT NIGHT - LOCAL RENDER}}{12" = 1'-0"}$





RENDERINGS

Project Numb	ber 14-001		
Date	2014/03/15		
Drawn by	R.H. WILSON		
Checked by	K. CZEGE		
A111			